Custom channel letters & Logo

LED Channel Letter



"Custom Illuminated Channel Letters & Logo"

Custom channel letters can be contoured to any shape and are generally illuminated by LED lighting, giving your customer more options, possibilities, and punch. Custom channel letters are the best choice for eye-catching signage. Bandis Vision is both capable and experienced with the best specialist. Please contact us for a customized channel letters quotation.

- High quality and reliable
- Various types of channel letters
- Available in various sizes, fonts & colors
- Energy efficient LEDs
- UL Listed

Steel Aluminum ABS Plastic Stainless Steel **LED Colors Options** Polished Red Green Blue Black White Painted Brushed Brushed Painted Brushed

* Channel letters can be custom painted any color to match your specifications.

Bandisvision

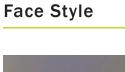
401 Magnetic Dr., Suite 36, Toronto, ON., M3J 3H9 Tel: 416.665.2378 | Fax: 416.665.2322 inquiries@bandisvision.com | www.bandisvision.com


Finish Options

Front Lit

Reverse Lit

* Many different colours and finished available





Trim Cap

Face :Acrylic, ResinReturn :Steel, Stainless, Aluminum, ABS



Trimless Acrylic

Face :AcrylicReturn :Steel, Stainless, Aluminum, ABS



Trimless Resin

Face :ResinReturn :Steel, Stainless, Aluminum, ABS



Bandisvision


401 Magnetic Dr., Suite 36, Toronto, ON., M3J 3H9 Tel: 416.665.2378 | Fax: 416.665.2322 inquiries@bandisvision.com | www.bandisvision.com

Back

Return

Clear
Frosted

Lighting Options



Halo Lit
Halo-lit channel letter is fabricated without back.


Offering heavy-gauge construction with multiple

Back Lit

Lighting

Face Acryl Acryl Alum Unyl

Back-lit channel letter is fabricated with back of clear or light diffused lexan



Bandisvision

401 Magnetic Dr., Suite 36, Toronto, ON., M3J 3H9 Tel: 416.665.2378 | Fax: 416.665.2322 inquiries@bandisvision.com | www.bandisvision.com

Reverse Lit



Custom mounting options for metal letters & logos, plastic letters & logos, illuminated letters & logos, changeable copy and plaques.

Mounting Options



Flush Mounting

Flush mounted channel letters are secured to walls with screws/studs. Stud are set in adhesive cement. There is no space between the letter and the wall surface.



Raceway Mounting

Raceway mounted channel letters are secured to raceways or rails (containing wires) with screws. Raceways allow for easier installation and service and can be painted to match the wall.



Stud Mounting

Stud mounted channel letters allow letters to stand-off the mounting surface. And it can create halo-effect.







Bandisvision 401 Magnetic Dr., Suite 36, Toronto, ON., M3J 3H9 Tel: 416.665.2378 | Fax: 416.665.2322 inquiries@bandisvision.com | www.bandisvision.com